Impact of the first vaccine dose on COVID-19 and its complications in long-term care facilities and private residences for seniors in Québec, Canada

Élise Fortin^{1,2,3}*, Philippe De Wals^{1,2}, Denis Talbot², Manale Ouakki¹, Geneviève Deceuninck^{1,4}, Chantal Sauvageau^{1,2}, Rodica Gilca^{1,2,4}, Marilou Kiely^{1,4}, Gaston De Serres^{1,2,4}

Abstract

Background: Residents of long-term care facilities (LTCFs) and private residences for seniors (PRSs) were given priority for vaccination against coronavirus disease 2019 (COVID-19). Given the shortage of vaccine in the winter of 2021, the *Comité sur l'immunisation du Québec* recommended postponing the administration of second doses to ensure more rapid and widespread administration of first doses. The objective of this study was to measure the impact of first-dose vaccination on 1) the incidence of cases and complications in LTCFs and PRSs and 2) the frequency of outbreaks in LTCFs.

Methods: In this ecological study, COVID-19 incidence and complications in residents of LTCFs and PRSs in Québec were compared with the general (community) population at a point in time when there was still only limited eligibility for vaccination.

Results: After vaccination in LTCFs, the incidence rate of COVID-19 decreased by 92% compared with 49% in the community, and deaths decreased by 95%. By six weeks post-vaccination, almost no facility reported five or more cases per 100 beds per week. The incidence rate decreased by 91% in PRSs compared with 2% in the community. Hospitalizations and deaths in PRSs decreased by 94% and 90%, respectively.

Conclusion: As a result of 1) vaccination of residents with one dose, 2) natural immunity already acquired in LTCFs and PRSs, 3) vaccination of healthcare workers and 4) other non-pharmaceutical prevention measures implemented, the circulation of the coronavirus in these settings was largely interrupted.

Suggested citation: Fortin É, De Wals P, Talbot D, Ouakki M, Deceuninck G, Sauvageau C, Gilca R, Kiely M, De Serres G. Impact of the first vaccine dose on COVID-19 and its complications in long-term care facilities and private residences for seniors in Québec, Canada. Can Commun Dis Rep 2022;48(4):164–9. https://doi.org/10.14745/ccdr.v48i04a07

Keywords: COVID-19, vaccination, impact, public health, long-term care

Introduction

Between March 1, 2020, and February 15, 2021, coronavirus disease 2019 (COVID-19) affected more than 2,500 long-term care facilities (LTCFs) or private residences for seniors (PRSs) in Canada, causing more than 55,000 infections in residents (over approximately 830,000 total cases in Canada), of which nearly 15,000 died (over approximately 21,000 total deaths in Canada, all ages) (1,2). In Québec, elderly or frail people frequently move into PRSs or LTCFs (3). This population has been particularly affected by COVID-19, representing only 2%

of the Québec population but accounting for 12% of all cases (n=19,838/163,744), 32% of hospitalizations (n=4,248/13,280) and 56% of deaths related to COVID-19 (n=4,292/7,631) as of December 12, 2020 (data from the *Ministère de la Santé et des Services sociaux; Infocentre de santé publique*).

Limited quantities of the first COVID-19 vaccines were delivered to Canada in early December 2020. On January 12, 2021, the National Advisory Committee on Immunization recommend

This work is licensed under a Creative Commons Attribution 4.0 International License.



Affiliations

¹ Direction des risques biologiques et de la santé au travail, Institut national de santé publique du Québec, Québec, QC

² Département de médecine sociale et préventive, Faculté de médecine, Université Laval, Québec, QC

³ Département de microbiologie, infectiologie et immunologie, Faculté de médecine, Université de Montréal, Montréal, QC

⁴ Centre de Recherche du CHU de Québec - Université Laval, Québec, QC

*Correspondence: elise.fortin@ inspq.qc.ca



delaying the administration of the second dose of vaccine until 42 days after the first dose, rather than the 21–28 days advocated by manufacturers (4). On March 3, 2021, the National Advisory Committee on Immunization increased their recommended timeframe for administration of second dose to four months, bringing all provinces and territories into compliance (5). In Québec, the COVID-19 vaccination campaign began on December 14, 2020 and an unlimited interval extension between vaccinations was adopted as of December 31, 2020 (6). The first priority group for vaccination was LTCF residents, followed by healthcare workers and people living in PRSs (7). Additional non-pharmaceutical measures were implemented, including another lockdown for the general population and tightening of measures in isolated and confined living environments (8–10).

The objective of the study is to measure the impact of first-dose vaccination on the incidence and complications of COVID-19 in LTCFs and PRSs and on the frequency of outbreaks in LTCFs.

Methods

Study design and population

This ecological study involved all residents of LTCFs (42,002 beds registered in the M02 Directory of Institutions of the Ministère de la Santé et des Services sociaux) and PRSs (129,626 residents), who were compared with the rest of the Québec population ("general" or "community" population, excluding healthcare workers) based on the registry of persons insured by the Régie de l'assurance maladie du Québec (comprising 7,991,678 inhabitants) (11,12). Healthcare workers (n=354,038) excluded from the community population included physicians and employees from the health and social services network, on the payroll of public and private institutions; community pharmacists and research personnel were not excluded. Thirty-six LTCFs (with a total of 2,510 registered beds) which mission was not focussed on seniors were excluded from the analyses as they were not given priority in the vaccination campaign. The observation period was from August 23, 2020 to April 10, 2021.

Variables

Data on COVID-19 cases (symptomatic and non-symptomatic cases, hospitalizations and deaths, date of episode, living environment, name of the LTCF of residence and healthcare worker status) were extracted from the provincial electronic file of confirmed COVID-19 cases (*Trajectoire de santé publique* platform, accessed at the *Infocentre de santé publique*) on April 25, 2021 for the LTCF analyses and on June 15, 2021 for the PRS analysis. The *Trajectoire de santé publique* platform is the only database documenting all laboratory-confirmed and epidemiologically-linked cases of COVID-19 in Québec and is therefore the gold standard. It is supported by surveys conducted by regional public health departments, which report, among other things, basic demographic data on cases, their living environment (home/LTCF/PRS/other, name of facility and

address) and whether they are healthcare workers. The platform has not undergone validity studies; however, cases occurring in LTCFs and PRSs are investigated on a priority basis and are therefore very well documented, whereas non-severe cases in the rest of the population are underestimated since their reporting depends on individuals' propensity to consult or be screened (13). In contrast, hospitalized or deceased COVID-19 cases are much better captured. The list of facilities with a LTCF mission was developed from the Ministère de la Santé et des Services sociaux directory of institutions, which contains the number of licenced beds for each LTCF (11). Information on the progress of vaccination coverage in each of the three groups was extracted from the Registre de vaccination du Québec-a population-based registry consulted at the Infocentre de santé publique, which is the only source for such data (12). Doses must be entered into the registry within hours of administration. The LTCF and PRS residents were identified by their address as declared to the Régie de l'assurance-maladie du Québec and by the justification for their vaccination.

First-dose vaccination of LTCF residents began in December 2020, but occurred primarily in January 2021, with coverage increasing from 17% to 80% between January 5 and 20, 2021. Similarly, the majority of PRS residents were vaccinated between February 10 and 28, 2021, when coverage increased from 18% to 80%. The administration of second doses in LTCFs and PRSs began on April 22, 2021. As of April 10, 2021, 91% of LTCF residents and 92% of PRS residents were vaccinated with at least one dose. Vaccination with a first dose for the community population began sequentially in March 2021, but as of April 10, 2021, only a minority of this group (19%) had been reached.

Analyses

The number of cases occurring in each group (LTCF, PRS, and general population) was calculated and presented according to the episode date (the date of onset of symptoms when available, otherwise the sampling date or the reporting date if neither of these two dates was available). Differences in daily pre/post-vaccination incidence rates were calculated by comparing the period December 1 to 31, 2020 vs February 17 to April 10, 2021 for LTCFs and January 1 to 31, 2021 vs March 28 to April 10, 2021 for PRSs. The buffer period between the pre/post-vaccination periods included both the vaccination and the subsequent 28 days required for the vaccines to reach their full effect. The same analysis was done for hospitalizations and deaths; however, because LTCF residents had access to health care in their living environments, we did not analyze the hospitalization trends in this population. Finally, the number of cases per 100 beds was calculated by LTCF and by CDC week before or after the start of vaccination in the LTCF to identify the number of "affected" (defined as at least one case per week) and "more severely affected" (defined as at least five cases per 100 beds) LTCFs per week. This calculation was used as an approximation of outbreaks. This calculation was not possible for PRSs since the information was not available.

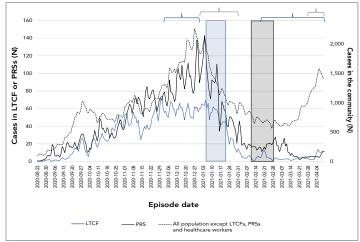


Results

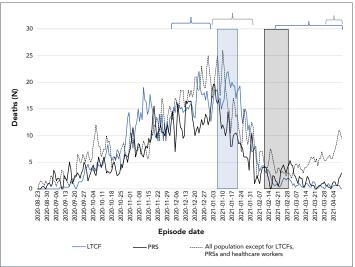
Long-term care facilities

Between August 23, 2020 and April 10, 2021, 6,027 cases of COVID-19 were reported among residents in the 418 LTCFs that were tracked; 1,723 (29%) of these cases died. There was a gradual increase in the incidence of cases during the fall of 2020, both in LTCFs and in the community (Figure 1). In the community, incidence began to decline in very early January 2021, reaching a low point between mid-February and mid-March 2021 and rising again during the third wave. The pattern was significantly different in the LTCFs, where a much steeper decline began on January 10, 2021, reaching a very low plateau during the entire month of March before increasing only slightly again during the first two weeks of April 2021. The same trend was observed for deaths (Figure 2). During the post-vaccination period (February 17-April 10, 2021), the incidence rate had decreased by 91.8% in the LTCF and 48.9% in the community (general population; excluding LTCFs, PRSs and healthcare workers) compared with December 2020 (Table 1).

Figure 1: Cases in long-term care facilities, private residence for seniors and among the general population^a, August 23, 2020–April 10, 2021



Abbreviations: LTCF, long-term care facilities; PRS, private residence for seniors ^a Excluding LTCFs, PRSs and healthcare workers Figure 2: Deaths in long-term care facilities, private residences for seniors and among the general population^a, August 23, 2020–April 10, 2021



Abbreviations: LTCF, long-term care facilities; PRS, private residence for seniors ^a Excluding LTCFs, PRSs and healthcare workers

For the same periods, the mortality rate decreased by 94.9% in LTCFs and 73.0% in the community. The number of LTCFs affected (defined as at least one case) or reporting at least five cases per 100 beds decreased beginning in the second and third weeks after the vaccination blitzes (**Figure 3**); these numbers stabilized beginning in the sixth week after vaccination, when approximately 10 LTCFs were affected each week, with none or only one LTCFs more severely affected.

Private residences for seniors

Over the entire observation period, 9,396 cases of COVID-19 were reported in PRSs; of these cases, 2,412 (26%) were hospitalized and 1,359 (14%) died. The decrease in PRS cases occurred in two stages (Figure 1). The largest decrease occurred from early January to mid-February, when few vaccines had been administered. A resurgence of cases occurred from late February to early March, then declined again to levels not seen

Table 1: Changes in case incidence and mortality rates in long-term care facilities and in the general population^a before and after intensive vaccination of residents^b

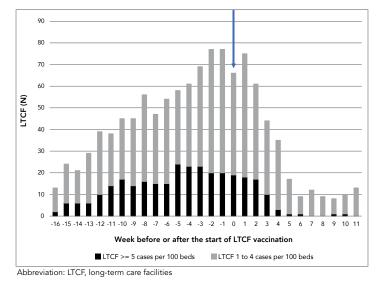
Outcome	(rate p	LTCFs per 100,000 person	-days)	General population (rate per 100,000 person-days)			
	Pre-vaccination	Post-vaccination	Difference (%)	Pre-vaccination	Post-vaccination	Difference (%)	
Cases	138.6	11.4	-91.8	21.4	10.9	-48.9	
Deaths	37.6	1.9	-94.9	0.2	0.1	-73.0	

Abbreviation: LTCF, long-term care facilities

^a Excluding long-term care facilities, PRSs and healthcare workers

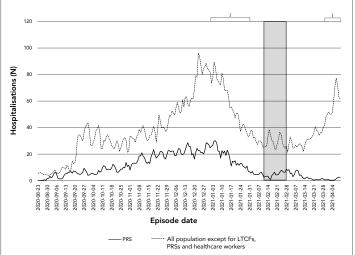
^b Pre-vaccination period: December 1 to 31, 2020; post-vaccination period: February 17 to April 10, 2021

Figure 3: Number of long-term care facilities affected, based on the number of cases per 100 users, per week before or after the start of the vaccination



since the very beginning of September 2020. The cases in the comparison group followed approximately the same pattern up to that point. The impact of vaccination in PRSs became more apparent toward the end of March, as cases increased substantially in the comparison population, while cases in PRSs reached a low plateau, without a substantial increase at the end of the period. Hospitalizations and deaths followed the same temporal trends as cases (Figure 2 and Figure 4). The incidence

Figure 4: Hospitalizations in private residences for seniors and in the general population excluding longterm care facilities, private residences for seniors and health care workers, August 23, 2020–April 10, 2021



Abbreviations: LTCF, long-term care facilities; PRS, private residence for seniors

rate in PRSs decreased by 91% between January 2021 and the post-vaccination period (March 28–April 10, 2021), whereas the decrease was only 2% in the general population (**Table 2**). Post-vaccination hospitalization and mortality rates for PRS residents had decreased by 94% and 90% compared to January, while these decreases were 7% and 53%, respectively, in the community.

0	(rate p	PRS per 100,000 persor	-days)	General population (rate per 100,000 person-days)		
Outcome	Pre-vaccination	Post-vaccination	Difference (%)	Pre-vaccination	Post-vaccination	Difference (%)
Cases	56.0	5.0	-91.0	16.9	16.7	-1.6
Hospitalizations	13.6	0.8	-93.8	0.8	0.7	-6.5
Deaths	8.6	0.8	-90.2	0.2	0.1	-52.6

Table 2: Changes in case and hospitalization incidence rates and mortality rates in private residences for seniors and in the general population^a before and after intensive resident vaccination^b

Abbreviation: PRS, private residence for seniors

^a Excluding long-term care facilities, PRSs and healthcare workers
^b Pre-vaccination period: January 1 to 31, 2021; post-vaccination period: March 28 to April 10, 2021



Discussion

This study measured the impact of the first-dose of the vaccination campaign in Québec LTCFs and PRSs, that is, a combination of vaccine efficacy, vaccine coverage and an additional reduction in virus transmission via herd immunity. Rapid vaccination of residents was followed by a significant decrease in cases (91% in LTCFs and 92% in PRSs), hospitalizations (94% in PRSs), deaths (95% in LTCFs and 90% in PRSs) and outbreaks related to COVID-19 in these settings. The decrease was maintained until the administration of the second and even the third dose in October 2021 (data from the *Trajectoire de santé publique* platform). Improvement in the community case counts, hospitalizations and deaths also occurred in January and February 2021, but to a lesser extent, and were followed by increases during the third wave of COVID-19 in April 2021.

In LTCFs, vaccination blitzes were followed by a 91% reduction in the infection incidence rate among residents compared with a 49% reduction among the community population. This important decrease in cases and disease severity in LTCFs is most likely attributable to vaccination. In addition, while cases increased again in the community during the third wave in Québec, cases in LTCFs remained low. The number of deaths followed the same trend. In Ontario, where second doses were administered promptly in LTCFs, a similar decrease in incidence rates was observed eight weeks after the start of vaccination (14). We also note that after vaccination, almost no LTCF was severely affected (five or more cases/100 beds) despite the occurrence of sporadic cases, which suggests the existence of herd immunity generated by the vaccination in a substantial proportion of the residents and the workers in these settings. A study in Catalonia, Spain, showed a maximum decrease of 90% (95% CI: 76-93) between expected and observed cases six weeks after 70% of residents received a second dose (15). Our data suggest that a comparable outcome was achieved with a single dose of the vaccine.

In PRSs, the large decrease in the number of cases, which started before resident vaccination began, is likely related to the reduction in transmission in the general population resulting from general non-pharmaceutical public health measures implemented in late December 2020, the vaccination of healthcare workers and the tightening of prevention measures instituted in PRSs after the December holiday season. The impact of vaccination of residents seems clear during the third wave, which was caused primarily by the Alpha variant (B.1.1.7). This wave greatly affected unvaccinated persons in the community, leading to another lockdown in some areas; but PRSs were almost completely spared.

Strengths and limitations

A major strength of this study is that it is a population-based study—there was no random error, as the differences reported were those observed in the target population as a whole—and the trends are very clear. Nevertheless, in addition to the other measures and phenomena concomitant with resident vaccination mentioned in the introduction, this ecological study has some limitations. The provincial registry of COVID-19 cases is intended to record all cases reported to public health authorities, but cases that did not result in an epidemiological investigation were not included. An underestimation of cases in LTCFs and PRSs is possible, especially before vaccination when the high incidence of cases led to an overload of work for the teams responsible for the surveys and a prioritization of the information to be captured. The living environment (home/LTCF/PRS/ other, name of facility and address), however, continued to be important information. The impact of a first dose may have been underestimated since the post-vaccination period began four weeks after 80% coverage had been achieved, whereas vaccine coverage is now over 95%. Since LTCFs and PRSs were severely affected by COVID-19 prior to vaccination, for many residents, the first dose of vaccine was in addition to natural immunity. The unknown role of these factors may reduce the reproducibility of this study. It should be noted that an ecological design was entirely appropriate for measuring the impact of a vaccination campaign in the target population in order to capture data reflective of herd immunity as well. Finally, while it would have been interesting to measure the impact of age and health status of the residents and type of facility, this information was not available. Furthermore, it was not necessary, since it would be unlikely that the composition of the study population had changed significantly between the pre- and post-vaccination periods.

Conclusion

Although the vaccination of healthcare workers and the enhanced preventive public health measures instigated in early 2021 likely reduced the transmission of COVID-19, administration of the first dose of vaccine to the residents in the LTCFs and PRSs appears to have contributed to the marked decrease in COVID-19 incidence, hospitalizations and mortality in these settings—even before the second dose was administered.

Authors' statement

PDW — Conceptualization, data analysis and interpretation, writing or revising the article

DT — Conceptualization, data analysis and interpretation, writing or revising the article

 $\operatorname{MO}-\operatorname{Data}$ analysis and interpretation, writing or revising the article

GD — Conceptualization, data analysis and interpretation, writing or revising the article

CS — Conceptualization, writing or revising the article

 RG — Data analysis and interpretation, writing or revising the article

MK — Conceptualization, writing or revising the article GDS — Conceptualization, data analysis and interpretation, writing or revising the article

The contents and views expressed in this article are those of the authors and do not necessarily reflect those of the Government of Canada.

Competing interests

GDS was awarded a research grant from Pfizer. RG received an honorarium from McMaster RSV Coordinators Workshop funded by AbbVie. The other authors and reviewers reported no actual, apparent or potential conflicts of interest.

Acknowledgements

None.

Funding

This work was carried out with the support of the *Ministère de la* Santé et des Services sociaux du Québec. DT is supported by a career grant from the Fonds de recherche du Québec - Santé.

References

- Canadian Institute for Health Information. The Impact of COVID-19 on Long-Term Care in Canada. Focus on the First 6 Months. Ottawa (ON): CIHI; 2021. https://www.cihi.ca/ sites/default/files/document/impact-covid-19-long-termcare-canada-first-6-months-report-en.pdf
- 2. Government of Canada. COVID-19 daily epidemiology update. https://sante-infobase.canada.ca/covid-19/resumeepidemiologique-cas-covid-19.html?stat=num&measure=tot al&map=pt#a2
- 3. Résidences Québec. 2020. The admittance process and housing costs in public residences. https://blog.residencesquebec.ca/en/the-admittance-process-and-housing-costs-inpublic-residences/
- National Advisory Committee on Immunization. Archived 3: Recommendations on the use of COVID-19 vaccines [2021-01-12]. https://www.canada.ca/en/public-health/ services/immunization/national-advisory-committee-onimmunization-naci/recommendations-use-covid-19-vaccines/ january-12-2021.html
- National Advisory Committee on Immunization. Archived 5: NACI rapid response: Extended dose intervals for COVID-19 vaccines to optimize early vaccine rollout and population protection in Canada [2021-03-03]. https://www.canada.ca/ fr/sante-publique/services/immunisation/comite-consultatifnational-immunisation-ccni/reponse-rapide-allongementintervalles-doses-vaccins-covid-19-campagnes-precocesprotection-population.html

- Ministère de la santé et des Services sociaux du Québec. Pandémie de la COVID-19 - Toutes les doses des vaccins reçues seront utilisées afin d'immuniser un maximum de personnes possible. https://www.msss.gouv.qc.ca/ministere/ salle-de-presse/communique-2551/
- Comité sur l'immunisation du Québec. Avis préliminaire sur les groupes prioritaires pour la vaccination contre la COVID-19 au Québec. Québec: Institut national de santé publique du Québec; mars 2021 p. 76. https://www. inspq.qc.ca/sites/default/files/publications/3085-groupesprioritaires-vaccination-covid19.pdf
- Institut national de santé publique du Québec. Ligne du temps COVID-19 au Québec (updated 2021-10-28). https://www.inspq.qc.ca/covid-19/donnees/ligne-du-temps
- Direction générale des aînés et des proches aidants. Directive sur les visites des personnes proches aidantes et les visiteurs dans les milieux de vie en contexte de la pandémie de la COVID-19. Ministère de la santé et des services sociaux (updated 2020-12). https://publications. msss.gouv.qc.ca/msss/fichiers/directives-covid/archives/ dgapa-012.pdf
- 10. Direction générale de la gestion de la main d'œuvre. Directive sur la stabilisation de la main-d'oeuvre des milieux de vie publics et privés conventionnés des établissements du réseau de la santé et des services sociaux. Ministère de la santé et des services sociaux (updated 2020-12). https://publications.msss.gouv.qc.ca/msss/fichiers/directivescovid/archives/dggmo-001.pdf
- 11. Ministère de la santé et des services sociaux. Répertoire des établissements. https://m02.pub.msss.rtss.qc.ca/
- 12. Defay F, Kiely M, Ouakki M, Perrault-Sullivan G. Vigie des activités de vaccination contre la COVID-19 et de suivi des couvertures vaccinales au Québec. https://www.inspq.qc.ca/ covid-19/donnees/vaccination
- Bernier F, Delage G, Lewin A, Grégoire Y, Boivin A, Bazin R, Germain M, Jacques A, De Serres G. Phase 2 de l'étude sur la séroprévalence des anticorps dirigés contre le SRAS-CoV-2 au Québec. Héma-Québec; 2021. https://www.hema-quebec.qc.ca/userfiles/file/coronavirus/ COVID-rapport-final-ph2-11-06-2021.pdf
- 14. Brown KA, Stall NM, Vanniyasingam T, Buchan SA, Daneman N, Hillmer MP, Hopkins J, Johnstone J, Maltsev A, McGeer A, Sander B, Savage RD, Watts T, Jüni P, Rochon PA on behalf of the Congregate Care Setting Working Group and the Ontario COVID-19 Science Advisory Table. Early Impact of Ontario's COVID-19 Vaccine Rollout on Long-Term Care Home Residents and Health Care Workers [Online]. Ontario COVID-19 Science Advisory Table; (updated 2021-03). https://covid19-sciencetable.ca/sciencebrief/earlyimpact-of-ontarios-covid-19-vaccine-rollout-on-long-termcare-home-residents-and-health-care-workers
- De Salazar PM, Link N, Lamarca K, Santillana M. High coverage COVID-19 mRNA vaccination rapidly controls SARS-CoV-2 transmission in Long-Term Care Facilities. 2021. https://assets.researchsquare.com/files/rs-355257/ v1_covered.pdf?c=1631861938