PARIPEX - INDIAN JOURNAL OF RESEARCH | Volume - 10 | Issue - 09 | September - 2021 | PRINT ISSN No. 2250 - 1991 | DOI : 10.36106/paripex

nal **ORIGINAL RESEARCH PAPER** Engineering A RESEARCH PAPER ON AIR COOLING USING KEY WORDS: Peltier Effect. PELTIER EFFECT Space Cooling, Energy Saving **Arjun Kumar*** Research Scholar, RKDF College of Technology. *Corresponding Author Neeraj Yadav Assistant Professor, RKDF College of Technology. Vijaykant Pandey Assistant Professor, RKDF College of Technology. **Triloksingh P.** Research Analyst, Sault college, Toronto, Ontario, Canada. **Bhogal**

ABSTRACT ABSTRACT A B A A B A

The rise of temperature of the earth atmosphere has changed the engineering scenario, and to resolve such issues, significant changes are required to sustain the habitat. The main polluters are petroleum, coal power plant and air-conditioner. This paper mainly focused on the cooling effect by eliminating hazardous fluid flow by the flow of electrons. As the home has, the energy consumption is in heating, Cooling, and lighting. The heating is used in cooking, warm bath water or utensil washing. Cooling chills the drinking water, space cooling, refrigerator and storing perishable items, and lighting is used to glow light at dark or in a darker area. The energy utilization for lighting has decreased after discovering LED (Light Emitting Diode), but other applications are huddling for energy feasibility in this direction. Peltier has another window to be found as it provides one side cooling, and another side offers heat. So, this spontaneous heating and cooling effect can serve domestic and commercial applications and become a new milestone act as energy efficient. This paper explains the Space cooling of fixed volume to analyze the experimental setup on based define parameter to obtain this time frame goal.

INTRODUCTION

Thermoelectric materials help in converting thermal energy into electricity and electricity into thermal energy. This direct conversion is possible due to two crucial thermoelectric effects one sees the beck effect, and another is a Peltier impact. The Seebeck impact alludes to the presence of "an electric potential across a thermoelectric material subject to a temperature slope" (1). The Peltier impact indicates the "retention of warmth into one finish of thermoelectric material with warmth discharge from the furthest edge" because flow moves through the material.

Thermoelectric Cooling, commonly called cooling generation using thermoelectric coolers (TECs), has excessive reliability, no mechanical shifting elements, compact in size and mild in weight, and has no working fluid. Additionally, it holds the benefit that it could be powered through straight current (D.C.) static powered sources. When a voltage or D.C.

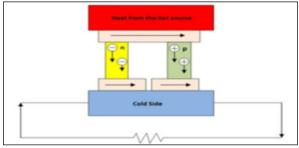
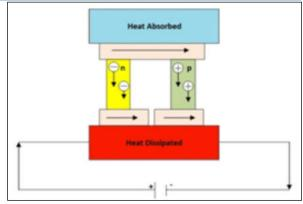


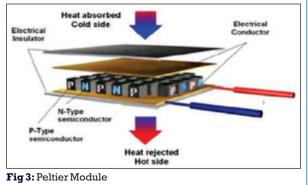
Fig1: Seebeck Effect

current is applied to 2 multiple conductors, a circuit can be created that lets in for non-stop warmness delivery among the conductors' junctions; this is the precept of thermoelectric aircondition. Air conditioning is a method of removing warmth from a room or other applications. Many ways produce a cooling effect via vapour compression and vapour absorption air circumstance (2). These air conditioners generate a cooling effect with the guide of utilizing refrigerants like Freon and ammonia etc. It gives the most output. However, the surrounding risk of harmful gases is there. The poisonous gases are Chlorofluorocarbons, and some different gases are present.





These types of air conditioners have a wide variety of programs. Domestic Equipment like air condition has a mechanism that can change the temperature of its surrounding place. Cooling is generally completed using a simple refrigeration cycle; however, evaporation is commonly used for comfort cooling in homes and motor automobiles. Typically, we're used in the smoke pressure in air-condition gadgets, it has many shifting elements and produces dangerous gases to the environment. Using thermoelectric modules air-conditioners, we will conquer the prevailing airconditioning machine by editing it to defend the surroundings.



60

A conventional cooling gadget includes three fundamental parts - the evaporator, compressor, and condenser. The evaporator or cold segment is where the pressurized refrigerant is authorized to expand, boil, and evaporate. During this conversion of the state from liquid to gas, heat energy is consumed. The blower goes about as the refrigerant drain and recompresses the gas to a drink. The heat absorbed in the evaporator is released through the condenser and the creation through pressure into the climate or surroundings. Parts are like thermoelectric. Cold junctions absorb heat energy through electrons.

They pass from a low power level in the p-type semiconductor element to a higher strength level inside the n-type semiconductor detail. The power supply offers the energy to transport the electrons through the system. Energy is removed to a warm sink at the hot intersection as electrons flow from an excessive power stage (n-type) to a decreased strength stage element (p-type).

LITERATURE REVIEW

Jianlin Yu and Beiming Wang, in their paper, it is proposed the fabricating Thermoelectric Cooling (TEC) module for enhancing the maximum coefficient performance (COP) of the TEC module. The significant modifications are like that at each stage, the thermoelectric couple has various changes that are decreased through a degree by using a degree from the bloodless aspect to the new edge of the TEC module, wherein the lower and upper degrees are attached electrically such that during parallel and thermally in the collection only through in between copper strips and copper wires, for this reason, the highway warm protections and the warmth spillage may be diminished contrasted and that of a customary pyramid design setup. This example is likewise evolved to mimic the act of the TEC module. The reproduction impacts show that the upgrade in the most extreme COP of the TEC module can be gotten by using inside fell multistage TEC (4).

Using a computational version, J.G. VIA' N and et al. have summarized optimizing a thermoelectric icemaker hooked up in a no-frost fridge. This model confers the electrical energy intake with the aid of the Peltier module and the ice manufacturing. The Peltier module is the critical part of the thermoelectric icemaker; therefore, it must be optimized to attain an efficient ice maker. Primarily, the length of the Peltier module's thermocouples has been optimized for achieving maximum ice production. 3.5 kg/day may be performed if 1.5mm long thermocouples have been used. The coefficient performance turned into 0.44. Secondary, the ice production turned into expressed as the functioning of the number of thermocouples of the Peltier module. Given the module's steady electric powered electricity intake, the result shows that the most ice creation becomes accomplished with a Peltier module having 254 thermocouples. On the other hand, the mould having 140 thermocouples turned into already established ice manufacturing might be decreased by 1%(5). Michael Manno et al. had mentioned in detail the traditional techniques required to describe the thermoelectric performance, which calls for bringing size equipment into direct touch with the thermoelectric device, which is more and more blunders inclined as the tool size decreases. Therefore, the current work offered here describes a noncontact technique capable of accurately measuring the most T and most heat pumping of mini-sized to micro-sized skinny-film thermoelectric coolers. The non-contact portrayal technique kills the estimation mistakes of utilizing thermocouples and customary warmth transition sensors to check little examples and monstrous warmth motion. Using the non-contact get passage to, an infrared computerized camera, as opposed to thermocouples, gauges the temperature of the new and cold aspects of the gadget to choose the device ΔT , and a laser is utilized to warm to the bloodless side of the thermoelectric module to imply its glow siphoning capacity. The sign of the general relevance of the

non-contact portrayal strategy, leaving a flimsy film thermoelectric module, is advertised. As an outcome, it authorized well with the ones published within the literature (6).

X C Xuan and et al. had to work on a section to make bigger the temperature-entropy system to multi-level thermoelectric coolers. Regarding commercially available thermoelectric substances, temperature-entropy diagrams are constructed to facilitate expertise in the result of electric current(s) and ratios of its number of thermocouples between tiers on the subsequent gadgets' performance. The temperature lean on with cloth residences is taken into consideration (7).

Murat Gökçek and Fatih Şahin had an Experimental overall enforce analysis of the mini-channel, and the study of the watered colled thermoelectric fridge is offered. A refrigerator's cooling system combines thermoelectric modules with the mini- channel warmth sinks in its hot side, and the heat degenerate in its dull aspect. The experiments were done for extraordinary device voltages and unique glide fees of water-cooled within the mini channel. The consequences display that the internal calefaction of the water-cooled thermoelectric fridge is set 2 °C followed by 0.8 L/min go with the outflow even as its miles approximately 0.1 °C followed by 1.5 L/min float charge at the cease of the 2-h experiment. Thermoelectric COP price for a fridge is 0.23 in the flow charge 1.5-L/min, and COP is 0.19 in the stream fee 0.8 L/min and quits at 25 min cooling instances when it involves eight V gadget voltages, while the thermoelectric Cooling is zero. Forty-one and stagnant at 25 min operating length for the drift fee 1.5 L/min. This sees it infers that the exhibition of the smaller than standard channel warmness sink utilized on this assessment has as top as various fluid water cooling frameworks used to take in warmth from thermoelectric modules warm side(8).

METHODOLOGY

Thermoelectric coolers are made from elements of semiconductors more often than not. Bismuth telluride is closely doped to create excess (n-type) or deficient (p-type) electrons. When heat is absorbed in the cold junction, it will be pumped to the hot corner at a price proportional to the current. At the cold junction, heat is absorbed via electrons. They run from a decreased semiconductor P-type element at a higher level within the n-kind semiconductor detail.

- P-type semiconductor = low energy level
- N-type semiconductor = high energy level

Thermoelectric Cooling using the Peltier impact to make a warmth transition among the junctions of distinctive forms of substances. TEC is a solid-state vivacious warmth siphon that moves heat starting with one side of the instrument and then electrical strength. It additionally can be utilized as a temperature regulator that either warms or cools (9). Peltier cooler's primary benefits compared to VCRs are lack of moving components or circulating liquid, very lengthy lifestyles invulnerability to leak, small length and bendy shape. The primary risks are high value and bad energy efficiency. Thermoelectric Materials: The fabric which indicates the thermoelectric effect is called thermoelectric substances. Thermoelectric impact: phenomenon by which temperature distinction creates electric capability or vice versa. All substances have a non-zero thermoelectric effect. Commonly used thermoelectric cloth is Bismuth telluride (Bi2Te3).

Bismuth Telluride

It's a grey powder which is a compound of bismuth and tellurium. It acts as a partial conductor. Bismuth telluride is a semiconductor combined with antimony or selenium, which convert as a green thermoelectric substance for the fridge. Bi2Te3 is a topological insulator; therefore, it exhibits thickness-dependent physical properties. Bi2Te3 is

PARIPEX - INDIAN JOURNAL OF RESEARCH | Volume - 10 | Issue - 09 | September - 2021 | PRINT ISSN No. 2250 - 1991 | DOI : 10.36106/paripex

Cesium Sulfide

Bismuth Telluride

polycrystalline. Seebeck coefficient of Bi2Te3 is -287µV/K at fifty-four °C (10).

Moreover, the Seebeck coefficient of Bi2Te3 is - 287μ V/K at fifty-four °C (10). Additionally, the Seebeck coefficient and electrical conductivity are going in opposition to one another. Material decision guidelines as a thermoelectric texture: The handiness of fabric in the thermoelectric gadget is chosen by utilizing factors:

- 1) Device efficiency
- 2) Power factor

Materials determine these two, electrical Conductivity, thermal Conductivity, Seebeck collective and behaviour under changing temperature.

Device Efficiency

 η =Thermoelectric Productivity for power generation gadget.

Energy provided to the load

Heat energy absorbed at hot the hot junction

The ability of given material to efficiently produce thermoelectric power is connected to its directionless figure of merit,

ΖΤ=σS²Τ/κ

η=

Where, S=Seebeck Coefficient σ=Electrical conductivity κ=Thermal Conductivity

Power Factor

To intent, the usefulness of material in thermoelectric cooler capacity is used,

Power Factor = σS^2

A material with high electrical friction, low thermal and huge Seebeck coefficients is needed for good efficiency.

Operating Principle


It operates on thermoelectric effect or extra usually Peltier effect. The gadget has different sides, and while a D.C. contemporary streams into it, it carries heat from one side to the inverse with the goal that one perspective gets looser while the option gets heat. The heat aspect is linked to a warm sink to stay at rolling temperature even as the cool part goes beneath room temperature. As for extra Cooling, cascading can be achieved. For the development of thermoelectric couple, the two precise semiconductors, one n kind and one p-type, are utilized because of various electron densities. These two semiconductors are positioned thermally in equal and electrically in the collection. When two aspects are provided with voltage, it contains the glide of D.C. modern throughout the platform of semiconductor, which reasons a temperature distinction (11). The side with the cooling plate assimilates heat which is then the warmth sink is.

Experimental Setup

The setup that has experiment consists of a 40x40x40 mm² area of Peltier on both sides of the cold and hot. The two sinks are attached such that one is cold, and the other is hot with the help of the thermal paste and screw. And top of it, the two fans are attached to dissipate the desired temperature in their spaces that are inside the closed volume and surface of the environment.



Materials	$\alpha = (k^{-1})$
Germanium Telluride	1.5×10 ⁻³
1 1	



1×10-3

41×10⁻⁸

Fig 4: Experimental Setup

Table 2: Description Of Peltier Module (1)

S. No	Description	Dimension/Range
1	Peltier Module	40x40x40 mm ²
2	Aluminum Block	320x6.5x3.8 cm
3	Rectangular Fin	68x35 cm
4	Fiber Sheet	470x36 cm
5	K-Type Thermocouple with Indicator	0-1000°C
	Indicator	
6	Multimeter	350V (AC)
7	Variable Speed Transformer	230V (DC)

Peltier Cooler

The heating of the thermoelectric module is accompanied by cooling on the other side. The hot and cool sides can be switched just by reversing the action of D.C. (Direct Current) voltage. To give a general idea of thermoelectric, a known example would be If a module of thermoelectric were placed on a lower heat in a typical single-stage; thus, it was kept up with at surrounding temperature. The module was then associated with a D.C. (Direct Current) source; the module cold side would chill off to - 40°C. Now, the module would siphon practically no warmth and would have arrived at its most excellent appraised Delta T(D.T.) D Comparison Between TEC (Thermoelectric Cooler) & Mechanical Refrigerators. The laws similar to thermodynamics govern both refrigerators, and both are different in form function endows the same principle. In mechanical refrigerators, the compressor raises the pressure of a liquid and circulates through the refrigerant system. In the section of evaporator or freezer area, the refrigerant starts boiling, and in the process of changing to vapour, the refrigerant assimilates heat making the cooler cold. The warmth consumed in the cooler region is moved to the condenser, where it is transferred to the climate from the gathering refrigerant. An intoxicated semiconductor material alters the fluid refrigerant from the system of thermoelectric Cooling, and the condenser is replaced with a finned heat sink. The compressor is replaced by a D.C. (Direct Current) power source.

RESULT

Performance

A single-stage TEC (Thermoelectric Cooler) will produce a temperature gap of 70°C among the sides between hot and cold. Moreover, the heat moved through the TEC would become less efficient because it has to dissipate the pair of the heat, the one being forced and the other produced due to power consumption. The measure of warmth consumed by the thermoelectric cooler can be given by

Q=PIt

It is comparable to current and Time, and P is the Peltier coefficient. P relies upon the temperature and material of the

62

DAYS	Date	Time		Temperature	Temperature ()		Humidity (%)	
		Initial Time	Final Time	Ambient	Setup	Initial	Final	
						Reading	Reading	
Day-1	03-04-20	12 AM	12:30 AM	31.7	20.3	22	34.3	
	03-04-20	6 AM	6:30AM	31.7	20.4	22	34.3	
	03-04-20	12 PM	12:30 PM	33.3	22.1	23.4	30.2	
	03-04-20	6 PM	6:30 PM	32.4	21.1	17.2	32.1	
Day-2	04-04-20	12 AM	12:30 AM	33.8	23	24.6	37.1	
	04-04-20	6 AM	6:30AM	31.1	20.8	21.7	29	
	04-04-20	12 PM	12:30 PM	32.3	21.7	22.8	29.1	
	04-04-20	6 PM	6:30 PM	33.5	20.8	27.7	43.8	
Day-3	05-04-20	12 AM	12:30 AM	33.8	23	34.6	37.1	
	05-04-20	6 AM	6:30AM	35.1	21.9	20	29.8	
	05-04-20	12 PM	12:30 PM	38.1	21.9	20	29.8	
	05-04-20	6 PM	6:30 PM	35.6	22.3	22.5	30.2	
Day-4	06-04-20	12 AM	12:30 AM	30.9	21.7	29.2	45.4	
-	06-04-20	6 AM	6:30AM	31.7	20.4	22	34.3	
	06-04-20	12 PM	12:30 PM	34.7	23	20.1	26	
	06-04-20	6 PM	6:30 PM	33.5	21.1	27.7	42.1	
Day-5	07-04-20	12 AM	12:30 AM	35.1	21.4	30.1	19.9	
	07-04-20	6 AM	6:30AM	30.1	19.9	23.9	38.5	
	07-04-20	12 PM	12:30 PM	34.4	23.7	24.7	37.3	
	07-04-20	6 PM	6:30 PM	33.5	20.8	27.7	43.8	
Day-6	08-04-20	12 AM	12:30 AM	32.4	21	17.2	32.1	
	08-04-20	6 AM	6:30AM	34.2	24.9	28.6	35	
	08-04-20	12 PM	12:30 PM	34.4	23.7	24.4	37.3	
	08-04-20	6 PM	6:30 PM	33.5	20.8	27.7	43.8	
Day-7	09-04-20	12 AM	12:30 AM	33.8	23.3	21.8	32.3	
	09-04-20	6 AM	6:30AM	32.5	22.5	28.1	37	
	09-04-20	12 PM	12:30 PM	34.7	23	19.1	26	
	09-04-20	6 PM	6:30 PM	33.5	21	27.7	42	
Day-8	10-04-20	12 AM	12:30 AM	30.9	21.6	29.2	45.4	
-	10-04-20	6 AM	6:30AM	31.5	20.6	25.8	36.1	
	10-04-20	12 PM	12:30 PM	31.7	20.4	22	34.3	
	10-04-20	6 PM	6:30 PM	35.6	25	22.5	32.60	
Day-9	11-04-20	12 AM	12:30 AM	35.1	21.9	20	29.8	
-	11-04-20	6 AM	6:30AM	34.1	23.7	24.5	33.9	
	11-04-20	12 PM	12:30 PM	34.4	23.7	24.7	37.3	
	11-04-20	6 PM	6:30 PM	33.3	22.1	23.4	30.2	
Day-10	12-04-20	12 AM	12:30 AM	31.1	20.8	21.7	29	
	12-04-20	6 AM	6:30AM	32.3	21.7	22.8	29.1	
	12-04-20	12 PM	12:30 PM	33.8	22.9	24.6	37.1	
	12-04-20	6 PM	6:30 PM	33.3	22.1	23.4	30.2	

thermoelectric couple in refrigeration applications; thermoelectric intersections have about $(1/4)^{th}$ efficiency compared to ordinary means. Their efficiency lies in between (10-15) %. These devices are used where solid-state nature outweighs the pure efficiency.

Peltier cooler execution is a component of surrounding temperature, hot and cold side warmth exchanger execution, warm burden, Peltier calculation and Peltier electrical boundaries. Requirements of the material regarding Thermoelectric and Narrow bandgap semiconductors because of room temperature operation. Weighty components in light of its high versatility and low, warm conductivity. Enormous unit cell, complex design. Common Thermoelectric Materials-

- 1.BismuthTelluride
- 2.LeadTelluride
- 3.Silicon-Germanium
- 4. Bismuth Antimony

Advantages

- 1.Not vital parts, so less frequency of maintenance.
- 2.No Chlorofluorocarbon.
- 3. Temperature control within less Time than a degree.

www.worldwidejournals.com

4. It can be utilized in a bit of climate or more extreme than an ordinary climate.

5. Long life with close Time between failure exceeding 100000 hours.

Disadvantages

 $1. Only \, a \, small \, measure \, of \, heat \, can \, be \, disseminated.$

 $2. Commit {\rm to} {\rm applications} {\rm with} {\rm low} {\rm warmth} {\rm transition}.$

Not influential in terms of COP.

CONCLUSION

In this look, the reaction of the mini-channel heat sink on the performance thermal of a thermoelectric fridge turned into experimentally identified. The little channel heat sink becomes used to absorb heat for the thermoelectric module from the hot aspect. Tests were completed for the stand-out framework at exceptional voltages and select float costs of water cooling. At the highest point of the 2-h analysis, the inward temperature of water cooled-thermoelectric cooler is set at 2° C for 0.8L/min float expense simultaneously as it's far around $-0.04 \, ^{\circ}$ C for 1.5 L/min drift cost. The inward temperature of the thermoelectric fridge diminishes as the water waft charge used within the mini-channel heat sink will

PARIPEX - INDIAN JOURNAL OF RESEARCH | Volume - 10 | Issue - 09 |September - 2021 | PRINT ISSN No. 2250 - 1991 | DOI : 10.36106/paripex

increase. The interior temperature of the thermoelectric fridge is contrarily relative to the water float charge. For instance, cooling for 25 min, the COP price is 0.23 for a thermoelectric refrigerator inside the glide charge is 1.5 L/min, and at the float price of 0.8L/min, the COP is 0.19. The COP is the maximal of the thermoelectric refrigerator is approx 0.41 for 8V toward the finish of the 25 min working time for the skim pace of 1.5 L/min. The thermoelectric refrigerator COP is in development while the voltage provided to devise declines. When the temperature distinction between ambient and inside of the refrigerator is 19°C, the total electric power consumption of the gadget is 2.3 kWh/day, and COP stands at 0.19. With the help of this study, we infer that it is feasible to accomplish high COP esteems for the thermoelectric refrigerator whilst an appropriate heat sink is used. The electrical energy intake of the thermoelectric fridge investigated on this examination is a lot extra than the structures.

Nonetheless, due to the advantages in their design, thermoelectric fridges may be preferred in precise applications. Then again, the thermoelectric fridges may be powered via direct contemporary (D.C.) electric powered sources as photovoltaic cells. Thus, specifically for transportable programs, those structures are promising as non-refrigerant structures.

REFERENCES

- B B, P AN, P B. Review Paper on Thermoelectric Air-Conditioner Using Peltier Modules. Int J Mech Eng [Internet]. 2015;4(3):49–56. Available from: http://www.iaset.us/view_archives.php?year=2015&jtype=2&id=67&detail s=archives
- Lee W, Kim K, Jeong W, Zotti LA, Pauly F, Cuevas JC, et al. Heat dissipation in atomic-scale junctions. Nature [Internet]. 2013;498(7453):209–12. Available from:http://dx.doi.org/10.1038/nature12183
- Naji M, Ålata M, Al-Nimr MA. Transient behaviour of a thermoelectric device. Proc Inst Mech Eng Part A J Power Energy. 2011;217(6):615–21.
- Yu J, Wang B. Enhancing the maximum coefficient of performance of thermoelectric cooling modules using internally cascaded thermoelectric couples. Int J Refrig [Internet]. 2009;32(1):32-9. Available from: http://dx.doi.org/10.1016/j.jirefrig.2008.08.006
- Vián JG, Astrain D, Rodríguez A, Martínez A. Computational streamlining of a thermoelectric ice-producer as a component of the mathematical boundaries of a peltier module. J Electron Mater. 2010;39(9):1786–91
- Manno M, Yang B, Bar-Cohen A. Non-contact method for characterization of small-sized thermoelectric modules. Rev Sci Instrum. 2015;86(8).
- Xuan XC, Ng KC, Yap C, Chua HT. Temperature-entropy diagrams for multistage thermoelectric coolers. Semicond Sci Technol. 2003;18(4):273–7.
- Gökçek M, □ahin F. Experimental performance investigation of minichannel water cooled-thermoelectric refrigerator. Case Stud Therm Eng. 2017;10(February):54–62.
- Tanaka N, Fujii M, Imoto H, Uchiyama J, Nakano K, Nomura S, et al. Effective suppression of hippocampal seizures in rats by direct hippocampal cooling with a Peltier chip. J Neurosurg. 2008;108(4):791–7.
- Bakker FL, Flipse J, Van Wees BJ. Nanoscale temperature sensing using the Seebeck effect. J Appl Phys. 2012;111(8):0–4.
- Manikandan S, Kaushik SC. The influence of the Thomson effect in the performance optimization of a two-stage thermoelectric generator. Energy. 2016;100:227–37.